Green Side-Emitting SMD LED (4 x 4 mm, 120° Viewing Angle)



OVSR9GBCR8

- Compact size allows use in space-conscious devices
- Thin profile offers unlimited design flexibility
- Long life span reduces maintenance cost
- Suitable for all SMT assembly methods
- Green (527 nm)

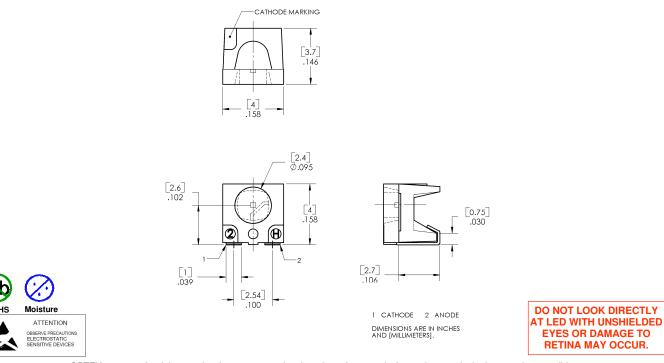


The **OVSR9GBCR8** is a side-looking green 4.0 mm x 4.0 mm 120° angle surface-mounted LED that can be used as a light source in many applications. Its compact size and thin profile offer maximum design flexibility, while its long life span reduces maintenance cost.

Applications

- Optical indicators
- Coupling into light guides
- Back lights (LCD switches, keys, displays, illuminated advertising, general lighting)
- Interior automotive lighting (dashboard backlighting, etc.)
- Automotive applications
- Marker lights (e.g., steps, exit ways, etc.)
- Signal and symbol luminaire

Part Number	Material	Emitted Color	Intensity Typ. mcd	Lens Color
OVSR9GBCR8	InGaN	Green	560	Water Clear



OPTEK reserves the right to make changes at any time in order to improve design and to supply the best product possible.



Absolute Maximum Ratings

$I_A = 25^{\circ} C$ unless otherwise noted	
Storage Temperature Range	-40 ~ +100°C
Operating Temperature Range	-40 ~ +100 ° C
Junction Temperature	110°C
Junction/Ambient ¹	350 ° C/W
Junction/Solder Point	250°C/W
Reverse Voltage	5 V
Continuous Forward Current	20 mA
Peak Forward Current (10% Duty Cycle, PW ≤ 100 µsec)	100 mA
Power Dissipation	85 mW

Note:

1. Rth test condition: Mounted on PC board FR 4 (pad size $\geq 16 \text{ mm}^2$).


Electrical Characteristics

 $T_A = 25^{\circ} C$ unless otherwise noted

SYMBOL	PARAMETER	MIN	ТҮР	MAX	UNITS	CONDITIONS
I _V	Luminous Intensity	355	560		mcd	I _F = 20 mA
V _F	Forward Voltage		3.6	4.2	V	I _F =2 0 mA
I _R	Reverse Current			10	μA	$V_R = 5 V$
λ_D	λ _D Dominant Wavelength		527	540	nm	I _F = 20 mA
2 ⊝½	2 01/2 50% Power Angle		120		deg	I _F = 20 mA

Standard Bins $(I_F = 20 \text{ mA})$

Lamps are sorted to luminous intensity (I_V) and dominant wavelength (λ_D) bins shown. Orders for OVSR9GBCR8 may be filled with any or all bins contained as below.



Notes:

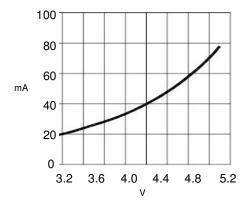
1. All ranks will be included per delivery, rank ratio will be based on the chip distribution.

2. To designate luminous intensity ranks, please contact OPTEK.

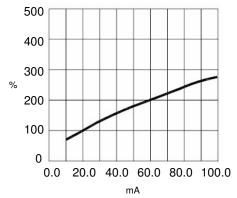
OPTEK reserves the right to make changes at any time in order to improve design and to supply the best product possible.



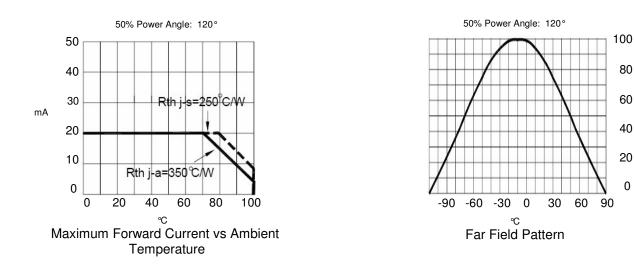
Typical Electro-Optical Characteristics Curves

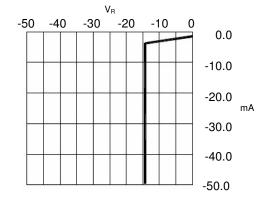


Forward Current vs Forward Voltage

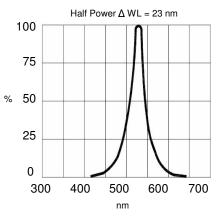


Relative Luminous Intensity vs Forward Current





Reverse Current vs Reverse Voltage



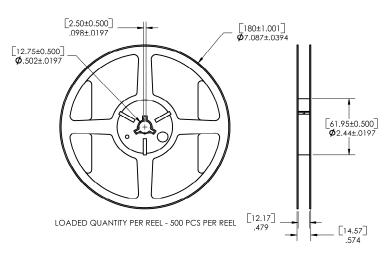
Relative Luminous Intensity vs Wavelength

OPTEK reserves the right to make changes at any time in order to improve design and to supply the best product possible.

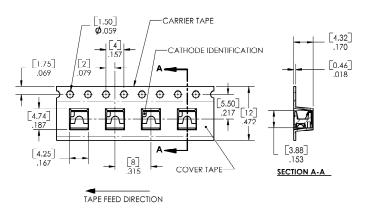
%



Reel Dimensions: 7-inch reel

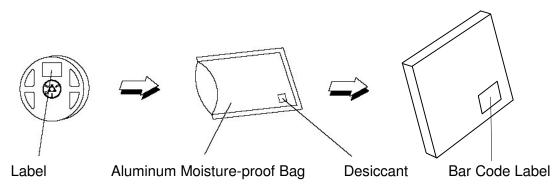


Carrier Tape Dimensions: Loaded quantity 500 pieces per reel



DIMENSIONS ARE IN INCHES AND [MILLIMETERS]. TOLERANCES ARE ±.0039 [0.1] UNLESS OTHERWISE SPECIFIED.

Moisture Resistant Packaging



OPTEK reserves the right to make changes at any time in order to improve design and to supply the best product possible.